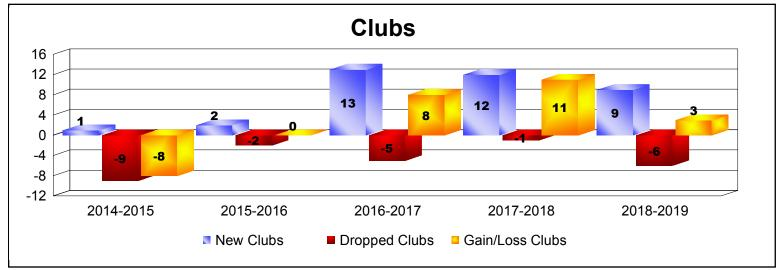
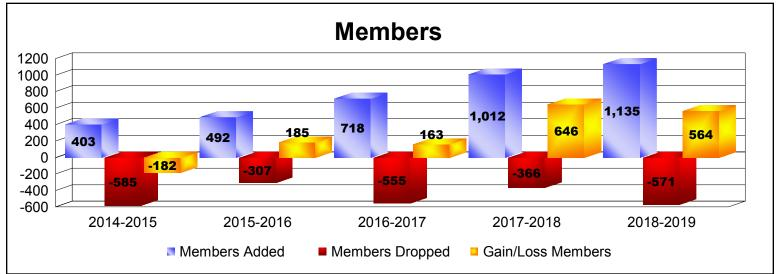
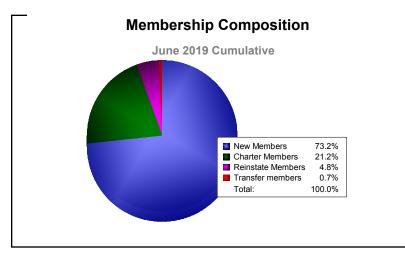
District 322 A

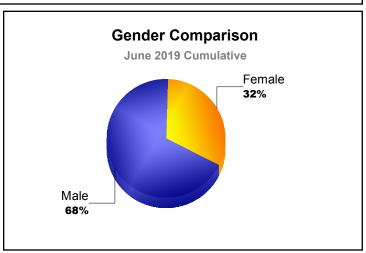
As of June 2019 Cumulative

Year	New Clubs	Dropped Clubs	Gain/ Loss Clubs	New Members	Charter Members	Reinstate Members	Transfer Members	Total Member Added	Total Members Dropped	Gain/ Loss Members
2014-2015	1	-9	-8	252	92	43	16	403	-585	-182
2015-2016	2	-2	0	388	48	29	27	492	-307	185
2016-2017	13	-5	8	411	264	37	6	718	-555	163
2017-2018	12	-1	11	622	315	71	4	1012	-366	646
2018-2019	9	-6	3	831	241	55	8	1135	-571	564
Average	7	-5	3	501	192	47	12	752	-477	275









MBR0065 Page 1 of 1 10/3/2019 3:08:53PM